

INTERACTIONS WITH OTHERS AND CIVIC ENGAGEMENT

PAST YEAR EXPERIENCES

% reporting that in the past year, they "often or very often "...

4.6%

Participated in protest or demonstration

32.7%

Participated in student clubs/groups

21.9%

Held a campus leadership role

31.3%

Participated in volunteer or community service work

60.2%

Appreciate the world from someone else's perspective













FUTURE EXPECTATIONS FOR COLLEGE

% reporting "very likely" that they will...

12.6%

Participate in protest or demonstration

55.7%

Participate in student clubs/groups

25%

Hold a campus leadership role

37.6%

Participate in volunteer or community service work

32.0%

Participate in a study abroad program

SELF RATED SKILLS

% rating level of proficiency as "very good or excellent"...

77.8%

Ability to work with people from other cultures/ backgrounds 71.8%

Ability to collaborate with others

65.8%

Openness to having your own views challenged

60.8%

Understanding the complexities of global issues

64.8%

Ability to constructively resolve conflicts with others



UCLA Student Affairs Information & Research Office



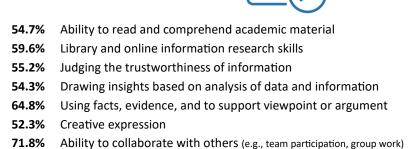
TRANSFER PROFILE 2023 WHO'S COMING TO CAMPUS?

SKILLS AND ABILITIES

SELF RATING OF COLLEGE SKILLS

% rating level of proficiency as "very good or excellent"...

60.5%	Setting clear and measurable goals
55.6%	Breaking down a large task into smaller tasks
45.8%	Confidence in approaching new areas of learning
54.8%	Comfort seeking academic help from instructors or staff
56.7%	Ability to explore multiple aspects of an issue
63.3%	Ability to integrate feedback on academic work
58.7%	Communicating effectively in writing
50.3%	Communicating effectively verbally



EXPECTATIONS FOR COLLEGE EXPERIENCES

% indicating it is "very likely" that they will...



32.4%	Seek academic advising or support
61.3%	Seek career advising or services
35.5%	Explore an area of study outside your current major
57.5%	Have an internship
55.7%	Participate in student clubs/groups
41.5%	Feel that you belong on campus
50.8%	Develop a strong social/peer network on campus

CAMPUS CLIMATE

% indicating "Strongly agree"

64.3% - I can see myself achieving my academic goals
while at UCLA

82.3%-There are people in my life who want me to succeed at UCLA

57.9%-UCLA will provide an environment where my identities are valued

56.3%-UCLA will provide an environment where everyone's identities are valued.

59.9% -UCLA is genuinely committed to promoting respect for and understanding of group differences

HIGHEST DEGREE PLANNED

18.8%	Bachelor's degree (BA, BS, etc.)
26.6%	Master's degree (MA, MS, MBA, etc.
18.3%	Doctorate (PhD, EdD, PsyD, etc.)
7.3%	Medical (MD, DO, DDS, DVM)
12.8%	Law (JD)
11.6%	Don't know yet
2.2%	Other

Entering Student Survey



TRANSFER PROFILE 2023 WHO'S COMING TO CAMPUS?

FINANCES

CONCERN ABOUT ABILITY TO PAY FOR COLLEGE EDUCATION

Very Concerned Concerned 20.9% Somewhat Concerned 26.7% 21.5% Not Concerned

EXPECTATIONS FOR WORK

55% of students indicate it is "very likely" that they will get a job to pay for college expenses

ABILITY TO BUDGET

20.2% of students rated their current ability to budget or manage finances as "excellent"

COST OF ATTENDANCE

Level of concern with accumulating educational debt:

25.8% Very Concerned

20.9% Concerned

26.7% Somewhat Concerned

21.5% Not Concerned

HEALTH AND WELLBEING

PAST YEAR EXPERIENCES

47.7% of students rated their average stress level as "high or very high"



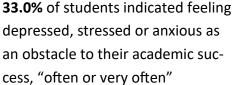
FUTURE EXPECTATIONS

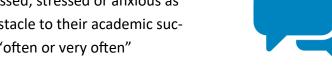
SEEK MENTAL HEALTH SERVICES

Very likely —23.8%

Somewhat likely— 35.8%

Not at all likely — 30.2%





WORRY ABOUT ACCESS TO PSYCH SERVICES

Very Worried— 2.4%

Worried— 10.4%

A Little Worried—32.3%

Not Worried -54.4%

